# COURSE INFORMATION PADEL COACH A

Course 2023-2024

June 2023 Coaches Department, KNLTB Amstelveen





#### BECOMING A PADEL COACH ...

... SOMETHING FOR YOU?





#### SOME QUESTIONS ...

- ... what will I learn?
- ... what does the course look like?
- ... what does a course day look like?
- ... how much time do I need for the course (in addition to the course days)?







#### IS THIS FOR ME?

## Profile of a padel coach

- Coaching lessons
- ☐ Juniors and adults
- Recreational level, playing standards 9-6

#### Admission requirements:

- ✓ At least 18 years old (when taking the final test)
- ✓ At least 1 year padel experience
- ✓ Good feeding skills
- ✓ Good technical demonstration
- ✓ Own a laptop or tablet (for ELE)





#### WHAT WILL I LEARN?

Coaching group lessons (juniors and adults)

Organising events

Dealing with volunteers (clubs)

Engagement with the location (club or commercial party)





#### STRUCTURE OF THE COURSE

# +/- 16 weeks (course days)

### **HYBRID LEARNING**

**LEARNING BY DOING** 

**COURSE DAYS WITH PRACTICAL APPROACH** 

**GAINING EXPERIENCE FROM DAY 1** 





#### FIRST AID

- If you have a valid diploma you are exempted from this part (during the course your diploma must remain valid)
- If you are absent at First Aid day, you must obtain that diploma yourself (during the padel course period)





#### STRUCTURE OF THE COURSE

	February			March				April				May					June				July				Tests:						
PADEL COACH A	8	222 35	222 2	2022 21°	222	33° /35	33.72 Pot	322 2	13 3 3 S	*32 /202	N. 25	24.72	84.32 OT	833 88	83° 8	52 25	5 <sup>2</sup> 25	8 g 85	83 St.	8 y 8 g	By Sey	8 8 8 8 8 8 8 8 8 8 8 8 8 8 8 8 8 8 8	132 /2g	322 325	37.22 2A.S	32	1	General The	eory		
	6	7	8	9	10	11	12	13	14	15	16	17	18	19	20	21	22	23	24	25	26	27	28	29	30		2	Pedagogy (	how to	coach)	
Micro teaching course day	1	2	3	4		5	6	7	8																		3	Technique	& Taction	cs	
Player teaching course day	11									9	10			11	12	13	14	15	16		*			*			*	Week pract	ical exa	im	
Conditional assignment	Motives - game description	The Padel Play	First Aid	Initial situation - analysis		Smart goals	Timing-methodological	Biomechanics	Personal skills	Differentiating	Lesson preparation			Feeding skills	Plan for season - lesson prep	Main game situations	Juniors	Evaluating	Reflecting								*	Re-examina	ation the	eory tes	t
Theory test							1		1*		2			2*		3		*3													
TEST document-exam																			TEST 3.1. HANDING IN DOC		TEST 3.1. COACHING										

N.B.: THIS IS AN EXAMPLE. NOT THE SAME FOR ALL LOCATIONS.






#### A COURSE DAY

#### **Example of the daily structure**

Hour	Content								
09h00 - 10h00	Day start - theory								
10h00 - 12h00	On court - practice								
12h00 – 12h30	Lunch								
12h30 – 14h30	On court - practice								
14h30 – 15h00	Close the day - reflection								



**6H PER DAY** 





#### STUDY: AT HOME

# **Elektronic Learning Environment (ELE)**

- = supporting platform
  - Lesson content
  - Handing in assignments
  - Testing Theory

\*Environment will be renewed compared to previous courses





#### TRAINING: INTERNSHIP

## Gain experience!

- Preparation
- Execution
- Evaluation
- Supervisor internship







#### **TESTING**

1 General Theory 1 Coaching lessons/groups
PORTFOLIO
Pedagogy (how to coach) 2 Organising activities

Technique & tactics 3 Managing support staff

Theory Test







#### **COST**

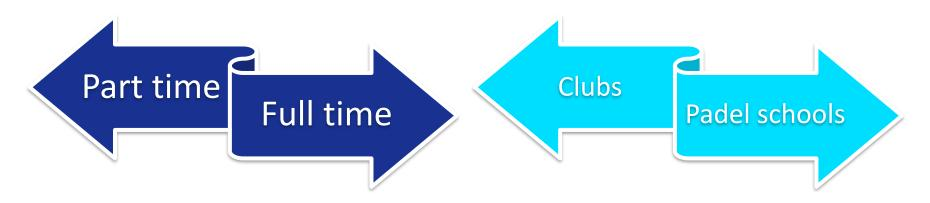
# 1,875 EUR

- \* At registration a deposit of 395 EUR is due
- Course location and materials
- Study coach
- Electronic learning environment with lesson content (PPT, videos, ...)
- Tests: theory, portfolio and in practice





#### WHAT AFTER YOU RECEIVE YOUR DIPLOMA?



# There is work for padel coaches!

**Self-employed** 

**Employee** 

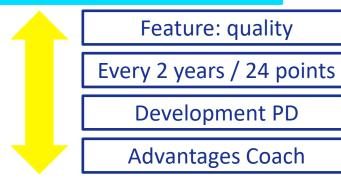
**Outsourcers** 





#### WHAT AFTER YOU RECEIVE YOUR DIPLOMA?

## **LICENCE**



"Long term coach development"





## PLEASE CONTACT US

More information: Padel Coaches Department

Email: <a href="mailto:padelleraren@knltb.nl">padelleraren@knltb.nl</a>

